

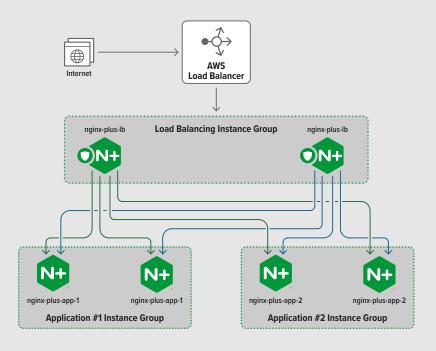


# F5 NGINX for AWS Deployment Guide

## **Deliver Apps and APIs 90% Faster**

Looking for consistent, high-performance app delivery and web services?

NGINX Plus can operate standalone or integrate with AWS services—such as existing load-balancing solutions, Auto Scaling groups, and AWS Lambda—to reduce your application delivery and management costs. Eliminate tool sprawl and complexity with the only all-in-one solution for load balancing, reverse proxy, API gateway, web server, and content cache.



#### Use NGINX Plus as a:

- · Load balancer—Distribute traffic efficiently across backend servers for reliable, high-performance application delivery
- Reverse proxy—Pass, modify, and manage requests between clients and backend servers
- API gateway—Handle request routing, authentication, rate limiting, and SSL/TLS offload, and deliver API responses in real time (under 30 milliseconds)
- **Web server**—Deliver content like the majority of the busiest sites on the Internet, with high performance, low resource demands, and a small memory footprint

#### **Goals/Objectives**

As new apps are written and deployed, security is built into the code pipeline (DevSecOps).

Enterprise, public sector, and service providers can rapidly innovate without waiting for security and network teams to approve and enable application deployments.

#### **Customer Deployment Resources**

- NGINX Plus
- NGINX Controller
- · NGINX Ingress Controller
- NGINX App Protect
- Advanced WAF
- · Cloud Partners
- · Automation Partners
- · Container Platform Partner

### **Regions Supported**

All, no limitations

#### **Use Cases**

- Security and Performance in CI/CD Pipelines
- Manage and Secure APIs
- Mitigate App Vulnerabilities
- Compliance

#### **Time to Completion**

1 hour



### **Introductory Material**

https://www.nginx.com/blog/deploying-nginx-ingress-controller-on-amazon-eks-how-we-tested/#deploy-controller

## **Prerequisites and Requirements**

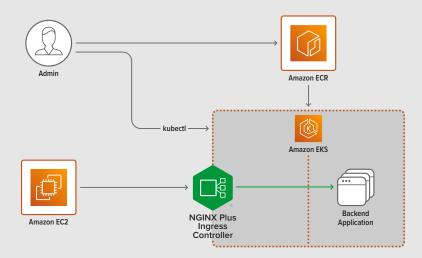
Deploying the NGINX Plus Ingress Controller on Amazon EKS is now easier than ever. There are some technical prerequisites and requirements to complete the deployment process

- Create an OIDC Identity Provider (IdP) for your EKS cluster.
- Create iamserviceaccount, the standard paired IAM Role and Service Account (IRSA) for EKS, and attach the AWSMarketplaceMeteringRegisterUsage IAM policy for monitoring the usage of the NGINX Plus Ingress Controller image and authorizing the deployment.
- In the YAML file for RBAC, edit the value of name in the subjects field to match the service-account-name you set in the previous step.
  - · Apply the YAML file
  - · Install the Docker client software on the local machine.
  - · Subscribe to the NGINX Plus Ingress Controller (Premium Edition) listing in the Amazon Marketplace for Containers.
- Authenticate your Docker client with the Amazon ECR.
- · Edit nginx-ingress.yaml values.
- · Apply the YAML manifest.
- · Deploy the Backend Pods.

The technical prerequisites and detailed requirements to complete the deployment process, skills or specialized knowledge needed, and environment configuration are fully documented here: https://www.nginx.com/blog/deploying-nginx-ingress-controller-on-amazon-eks-how-we-tested/#deploy-controller

# **Architecture Diagrams**

The following diagram shows the needed architecture, topology, and network considerations to use for deployment



This diagram can be viewed and expanded upon here: https://www.nginx.com/blog/deploying-nginx-ingress-controller-on-amazon-eks-how-we-tested/#deploy-controller. Third party assets/APIs and on-premises/hybrid assets are organically and flexibly integrated as needed or desired but have zero requirements for a full deployment depicted above.

### **Security**

NGINX running in EKS does not require the use of root privileges for deployment or operation. You can follow the AWS provided overview for a typical EKS deployment here: https://www.nginx.com/blog/deploying-nginx-ingress-controller-on-amazon-eks-how-we-tested/#deploycontroller

This guide, as well as the resources at: https://www.nginx.com/blog/deploying-nginx-ingress-controller-on-amazon-eks-how-we-tested/#deploycontroller

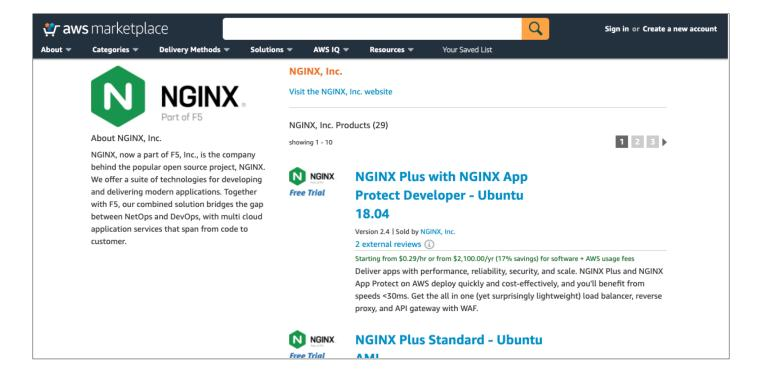
The deployment guide at: https://www.nginx.com/blog/deploying-nginx-ingress-controller-on-amazon-eks-how-we-tested/#deploycontroller

- · Any public resources needed (none required)
- · The purpose of each IAM role and IAM policy needed
- The purpose and location of each key the user is instructed to create
- · Clear instruction on maintaining any stored secrets (we do not require any secrets)
- An explanation of all data encryption configuration (we do not encrypt data)
- Deployments involving more than a single element

#### Costs

The list of billable services and guidance on whether each service is mandatory/optional can be found at the NGINX page of the AWS Marketplace at: https://aws.amazon.com/marketplace/seller-profile?id=741df81b-dfdc-4d36-b8da-945ea66b522c

The cost model and licensing costs can also be found at the NGINX page of the AWS Marketplace at: https://aws.amazon.com/marketplace/seller-profile?id=741df81b-dfdc-4d36-b8da-945ea66b522c. For normal deployment costing, follow the AWS provided overview at: https://aws-quickstart.github.io/quickstart-amazon-eks/, for a typical EKS deployment, then add in NGINX+ and IC from the NGINX page of the AWS Marketplace.



## **Goals/Objectives**

For sizing, scripts and/or related technical information, the NGINX Ingress Controller solution brief with sizing guidelines for Amazon Elastic Kubernetes Service (EKS) is the best resource to view: https://www.nginx.com/resources/datasheets/nginx-ingress-controller-kubernetes/. This resource follows the AWS provided overview for a typical EKS deployment.

#### **Health Check**

Step-by-step instructions for how to assess and monitor the health and proper function of the deployed solution can be found at https://www.nginx.com/blog/deploying-nginx-ingress-controller-on-amazon-eks-how-we-tested/#deploy-controller.

#### **Routine Maintenance**

There are no system credentials or cryptographic keys that are required for this solution. For prescriptive guidance for software patches and upgrades please visit https://docs.nginx.com/nginx-ingress-controller/installation/using-aws-marketplace-image/. No licenses are required if purchased via the marketplace, so there is no needed prescriptive guidance on managing licenses. For managing AWS service limits, please visit https://www.nginx.com/blog/deploying-nginx-ingress-controller-on-amazon-eks-how-we-tested/#deploy-controller.

### **Deployment Assets**

Step-by-step instructions for deploying the workload on AWS as per typical deployment architecture, as well as prescriptive guidance for testing/troubleshooting can be found at https://www.nginx.com/blog/deploying-nginx-ingress-controller-on-amazon-eks-how-we-tested/#deploy-controller.

# **Backup and Recovery**

Data stores, the configurations to be backed up, and step by step instructions for backup and recovery can be found https://www.nginx.com/blog/deploying-nginx-ingress-controller-on-amazon-eks-how-we-tested/#deploy-controller.

### **Emergency Maintenance**

For step-by-step instructions on handling fault conditions, and step-by-step instructions on how to recover the software, please visit https://docs.nginx.com/nginx-ingress-controller/troubleshooting/troubleshoot-ingress-controller/.

### Support

For details on how to receive support, please visit https://support.f5.com/csp/article/K23782072. For details on technical support tiers, different support tiers, and SLAs, visit https://www.nginx.com/support/.

